

DOOR SYSTEMS FEATURING





Improving Homes. Changing Lives.®



Discover premium fiberglass doors with true-to-wood origins. AccuGrain, technology offers exquisite textures with grains hand selected from the finest natural wood species.



Mahogany Grain Formerly Classic-Craft Mahogany & Rustic

Classic Craft

Artíssa Collection Casual | Relaxed | Simple



Satin Etch SDL Low-E SDL **Mahogany Grain** CCA4940XE-SDLF5 CCM2804-SDLF6LE **Stained Driftwood Stained Mulberry**

Granite **Mahogany Grain** CCA210XN **/** CCA3400XNSL **Stained Tumbleweed**



LIFETIME

WARRANT RANSFERABLE

Low-E SDL Fir Grain CCA260-SDLLE / CCA3400SL-LE **Stained Wildflower Honey**

Founders Collection Traditional Time-Honored Decorative

Walnut Grain

Canvas



No Stile Lines Flush-Glazed Glass 1D Black Nickel Caming 1C Brushed Nickel Caming 1A Brass Caming 1W Wrought Iron XE Satin Etch (Privacy Rating: 10) XN Granite (Privacy Rating: 10) FF Flat Frame SDL Simulated Divided Lites Simulated Divided Lites SDLF1 SDLF2 Simulated Divided Lites SDLF4 Simulated Divided Lites Simulated Divided Lites SDLF5 SDLF6 Simulated Divided Lites Grids Between Glass GBG FXG **Fixed Grids** DDBF4 Door Divider Bars

Scrolled & Flat Advanta

Lite Frame



Fir Grain

Lucerna. Mahogany Grain CCM2802 / CCR3412SL 🌢 (1D, 1C) **Stained New Earth**



Augustine. / Granite Mahogany Grain CCR20537 (1W) / CCR3400XNSL **Stained Barley**




Mahogany Grain CCR205 / CCR3400SL-LE **Stained Rustic Clay**



Canvas **CCV050 Painted Canyon**

Visionary Collection Modern Confident Minimal



Zaha. Canvas CCV1851 / CCV1851SL (1D, 1C) **Painted Cypress**



Fir Grain CCA1133-DDBF4 **Stained New** Earth



Walnut Grain CCW903 / DRS2131SL-LE **Stained Acorn**

6'8" SELECTIONS - FIBER-CLASSIC / SMOOTH-STAR



Salinas



Fiber-Classic Mahogany FCM113 / FCM814SL (1W) Stained Raven

Saratoga™



Fiber-Classic Mahogany FCM905 / FCM815SL (1D, 1C) Stained Autumn Harvest



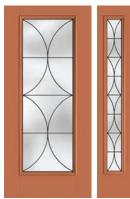
Smooth-Star S1652 (1D) Painted Ruby Red

Calix



Smooth-Star S2223 / S2223SL (1D, 1C, 1A) Painted Peregrine

Latitude



Smooth-Star S2213 / S2382SL (1D, 1C, 1A) Painted Canyon

Low-E SDL





Fiber-Classic Mahogany FCM2233 / FCM2385SL (1D, 1C, 1A) Stained Raven

Low-E Internal Blinds



Smooth-Star S2600-LE Painted Alpine





Smooth-Star S1205-SDLF1LE Painted Granite



Smooth-Star S5715-SDLF1LE Painted Chestnut



Smooth-Star S5700-SDLLE Painted Alpine



S2000-LE / S2000SL-LE Painted Indigo

Latitude



Fiber-Classic Oak FC4525 / FC2382SL (1D, 1C, 1A) Stained Tumbleweed

6'8" SELECTIONS - FIBER-CLASSIC / SMOOTH-STAR / PULSE

Satin Etch SDL



Smooth-Star S2103XE-SDL Painted Ruby Red

Wellesley_m



Fiber-Classic Mahogany FCM105 / FCM818SL (1D, 1C, 1A) Stained Mulberry





S2103-GBGFKLE / S2000SL-LE Painted Onyx

Low-E SDL

Smooth-Star

S2000SL-LE

S1350-SDLF1LE . /

Painted Golden Wheat



Low-E

Smooth-Star S2200-LE Painted Cypress

Low-E White GBG



Smooth-Star S2150-GBGFWLE Painted Indigo

Maple Park



Fiber-Classic Mahogany FCM901 / FCM812SL (1D, 1C) Stained Wildflower Honey

Concorde_™



Fiber-Classic Mahogany FCM916 / FCM809SL (1D, 1C, 1A) Stained Autumn Harvest

Maple Park



Fiber-Classic Mahogany FCM609 (1D, 1C) Stained Barley

Saratoga™



Smooth-Star S6240 (1D, 1C) / S6240SL (1D, 1C) Painted Arctic Ice

Low-E SDL



Smooth-Star S4813-SDLF1LE / S4810SL-LE Painted Onyx

Low-E SDL



Fiber-Classic Mahogany FCM4816-SDLF1LE / FCM2000SL-LE Stained Rustic Clay



Echelon



Pulse Ari Smooth, S2EC-FF (1D, 1C, 1A) Painted Estuary

Satin Etch



Pulse Echo Mahogany, FCM4XE-FF Stained Wildflower Honey





Mahogany, FCM2XN Stained Mulberry





Fiber-Classic Mahogany FCM205 Stained Driftwood





Pulse Línea Smooth, S1RAX-FF (1D) Painted Indigo

Solid Panel



Smooth-Star S220 Painted Ruby Red

Satin Etch



Pulse Línea Oak, FC1LXE-FF Stained Barley



Smooth-Star S1100 Painted Granite



Low-E



Pulse Echo Smooth, S5RCL-FFLE Painted Elk

Solid Panel



Smooth-Star S120 Painted Estuary

Solid Panel



Smooth-Star S200 **Painted Alpine**



Smooth-Star S4800 **Painted Canyon**



A Complete Door System

A Therma-Tru, door with genuine Therma-Tru parts is more than just a beautiful door. It's a complete door system – from the glass to the hinges – made to perform as good as it looks.




LIFETIME

4 Ball-Bearing Hinges

Hinges with ball bearings protect each hinge pivot, offering added support and stability to help keep your door opening and closing smoothly.

LIFETIME



5 7-Shape Corner Seal Pads

(Inswing Only) This innovative design creates a protective air pocket that helps prevent a vacuum from wicking moisture up the weatherstrip.

6 Composite Adjustable Sill

Inswing and outswing composite sills resist rotting and insects. Inswing adjustable sills help to maintain a tight seal over time.



Dual-Bulb / Dual-Fin Bottom Sweep

(Inswing Only) Two bulbs compress to sit tight against the sill, while two fins act like walls to form barriers and a built-in rain deflector pushes moisture away.



8 Sill Pan

Fits between the sill and subfloor for an added layer

of protection against moisture. Engineered with sloped channels to help collect and drain moisture away.

9 Glass Options

🔞 Finish — Paint or Stain



Adjustable Security Strike Plate

(Not available on all configurations) Helps enhance the safety and security of a home, wrapping around the door jamb and fully engaging the frame of the house for added support and strength against forced entry.





1 Rot Resistant Frame

Standard product features rot resistant frame. Composite frame offered as an option. The composite frame offers the strength and stability of wood but will not rot, warp or split, and is resistant to mold and mildew.



2 Removable Weatherstrip

Our resilient design compresses when closed and springs back when opened. It's protected by a durable jacket for long-lasting sealing power.



3 Hardware

Basic hardware included. Upgrade options available.



Handcrafted and professionally applied, a PrismaGuard finish is built to last, giving your customers confidence and peace of mind.

10YEAR IMITED TRANSFERABLE




Topcoat



PrismaGuard Stain

Brings the authentic look of wood to life with rich tones that add dimension to enhance wood grain doors.





- It starts with the realistic wood grains and deep embossments of a Therma-Tru, door or composite door frame.
- 2 A base coat provides an even, consistent color across the surface.
- 3 A wiping stain enhances the base coat while adding dimension to reflect the natural beauty of wood.
- A durable topcoat enhances the high-definition color while protecting against scratches and color fading.
- A second application of the topcoat provides added durability and optimal sheen for a high-end look.







PrismaGuard Paint

Delivers a pop of color, allowing you to tailor the look to make a beautiful lasting impression.





SYMPHONY COLLECTION[®]

Introducing the Symphony Collection by Boise Cascade

Enhance your home with this palette offering a ten year PrismaGuard warranty.



Hardware Options


Handlesets

Waverlie Lever & Standard Deadbolt



Multi-Point Locking System

Exterior Handlesets (Handlesets Shown: Active)





Finish Options



*Not available for Forte and Prospect handlesets.

Standard Door Options



Tongue (For single door systems.) Shootbolt (For double door systems.)



1-800 NEXTWINDOW | WindowWorld.com

On the Cover: Fiber-Classic Mahogany Collection, Saratoga Glass, Door - FCM6240, Sidelites - FCM6201SL, Finish - Barley Note: Product images show exterior side of door. Glass designs may differ from depiction due to handcrafting and size of glass. See your Therma-Tru seller or visit www.thermatru.com for details on available product sizes and options, limited warranties and exclusions, riders and ENERGY STAR qualified products.

©2023 Therma-Tru Corp. All rights reserved. THERMA-TRU and the Therma-Tru Logo are trademarks of Therma-Tru Corp. Registered trademarks are registered in the U.S. and may be registered internationally.

Window World International, LLC. (International). Window World*, the Window World logo, and the Window World Circle 'W' are registered trademarks, 'Improving Homes. Changing Lives.'* is a registered service mark, and AMERICA'S EXTERIOR REMODELER* is a service mark of International. ENERGY STAR is a government program that helps consumers protect the environment through superior energy efficiency and is a registered trademark of the U.S. Department of Energy and the U.S. Environmental Protection Agency. Registered trademarks are registered in the U.S. and may be registered internationally. All trademarks are property of their respective owners. Usage of International's referenced marks is limited to authorized licensees of International or franchisees of Window World, Inc., an authorized licensee of International. This Window World" franchise location is independently owned and operated under license from Window World, Inc. Specifications subject to change without notice. Colors are reproduced by lithographic process and may vary slightly from colors of actual product. Printed in USA. HOT 23040326 / MAY 2023 TT-WWi-707



millwork.bc.com

