

Entry Door Style Guide



Why Boise Cascade?

- Exceptional customer service.
- We stand behind your purchase.
- · Quality products and competitive prices.
- · Customer satisfaction.

Therma-Tru_® Doors. Uncompromising quality, inside and out.

#1 Among Building Pros

It's a brand you can trust. Why? Because year after year, building professionals rank Therma-Tru #1 - as the brand they prefer most - in entry doors.*

Experience & Know-How

Behind every Therma-Tru door stands decades of experience and technical know-how. Therma-Tru makes or

recommends every aspect - from the glass to the hinges - to bring your home durability and reliability through the years.

Lifetime Limited Warranty



LIFETIME When you pay close attention to every detail that goes into a door, you can stand behind

its parts longer than the rest. That's why your Therma-Tru fiberglass door system

is backed with a lifetime limited warranty - the industry's most comprehensive warranty of its kind.

Energy Efficiency



More than 80% of Therma-Tru door and glass options are ENERGY STAR® qualified**

and National Fenestration Rating Council (NFRC) certified, helping save money on energy costs.

The Importance of Curb Appeal.

A stylish new front entryway can help convey your personal style and highlight your home's overall architectural style and curb appeal.





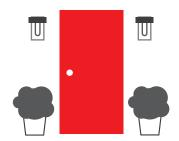
"The door gives a focal point to the front of the house."

- Homeowner, Survey Respondent

Fresh look. Increased value.

In a recent survey, real estate agents were shown images of various homes, including some that had been modified with a new Therma-Tru door, and asked to estimate the value of the home. While results varied, the survey suggests choosing a Therma-Tru door that complements the home's architecture could add up to 7% to the perceived value of a remodeled home.***

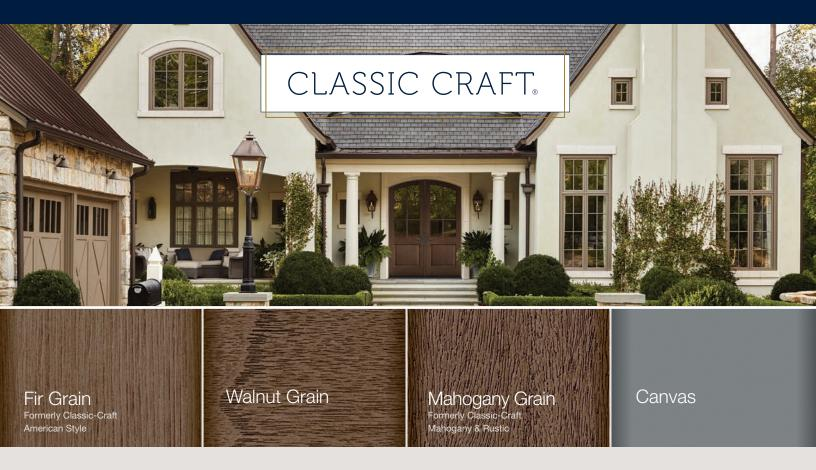
That's a potential increase of up to \$21,000 on a \$300,000 home for a project that can be done in a single day.



Top: Pulse Echo, Reeded Glass with Flat Lite Frame, Door - FC85LXK, Finish - Tumbleweed Bottom Left: Fiber-Classic Mahogany Collection, Chord Glass with SDLs, Door - FCM4814XC, Sidelites - FCM2050XCSL; Clear Glass, Transom - 19220T, Finish - Acorn; Dentil Shelf

Bottom Middle: Smooth-Star, Latitude Glass, Doors - S4525-ADVF, Finish - Onyx

Bottom Right: Classic Craft Mahogany Grain, Low-E Glass with SDLs, Door - CCM2806, Finish - Acorn



An unrivaled entry experience.

Our premier engineered-to-last entryways showcase remarkably authentic wood grains and textures. Discover exquisite textures with grains hand selected from the finest natural wood species and meticulously recreated with our revolutionary AccuGrain, technology.







Fiber-Classic. & Smooth-Star. Door Options



Fiber-Classic Doors

Get the look and feel of rich Mahogany or warm Oak with excellent performance and value.

Smooth-Star. Doors

Get a smooth surface for plenty of color options with exceptional performance and value.

*Brand Use Study, 2022 Builder magazine.

Note: See your Therma-Tru seller or visit www.thermatru.com for details on limited warranties and exclusions, and ENERGY STAR qualified products.



^{**}Based on version 6.0 ENERGY STAR product specification for windows, doors and skylights

^{***}Not a guarantee of investment returns, increase in value or selling price. See 2021 Therma-Tru National Home Valuation Study surveying real estate agents about perceived remodeled home value estimates based on exterior appearance. Not based on actual home sales data. Results may vary based on region, door style and home style. Study was commissioned by Therma-Tru and conducted by the Farnsworth Group, an independent research provider.

Casual







Incorporating mixed materials in softer hues, casual home styles feature nature-inspired finishes combined with light and airy influences to create a cozy, lived-in look.

- Functional Details
- Artisan Textures
- Welcoming Front Porches
- Tapered or Square Columns
- Flush-Glazed Glass 1D Black Nickel Caming **Brushed Nickel Caming** 1C
- 1A **Brass Caming**
- XC Chord ΧJ Chinchilla
- XN Granite
- LE Low-E
- Z Scrolled & Flat Advanta Lite Frame
- Scrolled Advanta Lite Frame
- Flat Advanta Lite Frame SDL Simulated Divided Lites
- SDLF1 1 1/8" Flat SDL SDLF5 4 1/4" & 5 1/2"
 - Flat Combo SDL
- GBG Grilles Between Glass

Classic Craft_®



Fir Grain Satin Etch SDL CCA2350XE-SDLF5LE ▲ **Stained Rustic Clay**



Mahogany Grain Augustine. CCR20027 Stained New Earth



Fir Grain Chord CCA260XC-SDL ▲ Stained Wildflower



Canvas **CCV050 Painted Alpine**

LIFETIME

Fiber-Classic. & Smooth-Star.



Mahogany Maple Park. FCM900 ■ (1D, 1C) **Stained Mulberry**



Oak Sedona FC131 (1D, 1C) Stained Autumn Harvest



Smooth **Clear GBG** S1401-GBG ▲ **Painted Indigo**



Smooth Saratoga_™ **S6240** (1D, 1C) **Painted Canyon**



Smooth Calix S3540 (1D, 1C, 1A) **Painted Obisidian**



Smooth **Chord SDL** S606XC-SDL **Painted Estuary**



Smooth Low-E SDL S4816-SDLF1LE **▲ Painted Cypress**



Mahogany Chinchilla SDL FCM4814XJ-SDLF1 ▲ Stained Autumn Harvest

Traditional

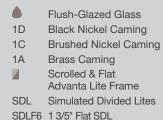






Explore updated classics that blend elegant details with inviting warmth, creating homes that exude livable luxury.

- Steep-Pitched Rooflines
- Multi-Pane Windows
- Modest Porches
- Simple Column



Above: Smooth-Star, Latitude Glass, Doors – \$4525-ADVF, Finish – Onyx; Fypon Product: CHCST144X6, 6" Craftsman Step Crosshead, Trimmable, FLT109-12, Smooth Flat Trim

Classic Craft_®



Mahogany Grain Provincial_™ CCR30028 (1D, 1C, 1A) Stained Driftwood



Mahogany Grain Clear SDL CCM2804-SDLF6 ♠ Stained Tumbleweed



Mahogany Grain Lucerna。 CCM2802 (1D, 1C) Stained Raven



LIFETIME

Mahogany Grain CCR205 Stained New Earth

LIFETIME

WARRANTY

Fiber-Classic. & Smooth-Star.



Smooth
Clear SDL
S2104-SDL ♠
Painted Arctic Ice



Oak Blackstone。 FC164 (1D, 1C) Stained Wildflower Honey



Smooth Concorde_™ S426 II (1D, 1C, 1A) Painted Indigo



Mahogany Clear SDL FCM65-SDL ☑ Stained Acorn



Smooth Wellesley™ S721 (1D, 1C, 1A) Painted Cabernet



Mahogany FCM220 Stained Rustic Clay



Smooth S200 Painted Peregrine



Smooth S601 Painted Estuary

Modern







Cool classics mix with modern warmth to create a remixed retro vibe, complete with geometric influences including strong lines and asymmetrical details.

- Flat or Shed Rooflines
- Geometric or Angular Shapes
- **Expansive Windows**
- Minimal Decoration
- Flush-Glazed Glass 1D Black Nickel Caming **Brushed Nickel Caming** 1C 1A **Brass Caming** XK Reeded ΧE Satin Etch XC Chord LE Low-E FF Flat Frame Scrolled & Flat \mathbb{Z} Advanta Lite Frame

SDL Simulated Divided Lites
SDLF1 1 1/8" Flat SDL
SDLF2 3 1/2" Flat SDL
SDLF4 5 1/2" Flat SDL

Classic Craft_®



Fir Satin Etch SDL CCA2310XE-SDLF4 ♠ Stained Rayen



Walnut CCW904L Stained Acorn



Fir CCA1150 Stained Barley



Fir CCA210 Low-E Stained Wildflower Honey

LIFETIME

Fiber-Classic. & Smooth-Star.



Smooth
Satin Etch SDL
S685LXE-SDLF2 ♠
Painted Canyon



Smooth Low-E SDL S5715-SDLF1LE ♠ Painted Ruby Red



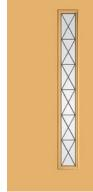
Smooth S1100 Painted Alpine



Pulse Ari Smooth, Chord S2XC ☑ Painted Ruby Red




Pulse Echo Axis₀ S5AX II (1D) Painted Indigo



Pulse Línea Smooth, Calix S1RCX ☑ Painted Golden Wheat




Pulse Ari Smooth, Calix S2CX ☑ Painted Obsidian



Pulse Ari Smooth, Echelon S2EC ☑ Painted Indigo

Other Inspired Entries





Flush-Glazed Glass
XC Chord

LE Low-E Scrolle

Scrolled & Flat
Advanta Lite Frame
SDL Simulated Divided Lites

20-Minute Fire-Rated

SDL Simulated Divided SDLF6 1 3/5" Flat SDL

Top: Smooth Star, Internal Blinds, Door – S2600, Finish – Alpine Middle: Smooth-Star, Low-E Glass, Doors – S2000

Classic Craft_®



Fir Satin Etch CCA2400XE ♠ Stained Rustic Clay



Canvas Low-E CCV05020 Painted Alpine



Mahogany Low-E SDL CCM2804-SDLF6 ♠ Stained Acorn



LIFETIME

Fir Low-E CCA210 ♠ Stained Raven

LIFETIME

WARRANTY

Fiber-Classic. & Smooth-Star.



Smooth Internal Blinds S2600 ♠ Painted Cypress



Smooth Low-E S2000-LE ♠ Painted Onyx



Smooth Internal Blinds S132

Painted Granite



Traditions TS210 Painted Elk



Smooth SSF120 ₱ Painted Indigo



Smooth S4800 Painted Cabernet



Smooth S31 Painted Chestnut



Mahogany FCM600 Stained Tumbleweed

Bottom: Traditions Door – TS210

Handcrafted and professionally applied, a PrismaGuard finish is built to last, giving your customers confidence and peace of mind.





Pulse & Stee







Application

PrismaGuard_® Stain



PrismaGuard_® Paint



Hardware Options





Levers









Deadbolts















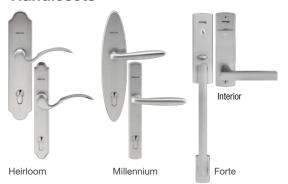




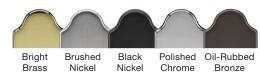


Multi-Point Locking System

Handlesets



Finish Options



Standard Door Options



Tongue (For single door systems.)



Shootbolt (For double door systems.)

See your Therma-Tru seller or visit www.thermatru.com for details on available product sizes and options, limited warranties and exclusions, riders and ENERGY STAR qualified products.

©2023 Therma-Tru Corp. All rights reserved. All trademarks and images featured are owned by their respective company and used with permission. Registered trademarks are registered in the U.S. and may be registered internationally. Therma-Tru Corp. and Larson Manufacturing Company are part of Fortune Brands Innovations, Inc. - an industry-leading home and security products company. ENERGY STAR is a government program that helps consumers protect the environment through superior energy efficiency and is a registered trademark of the U.S. Department of Energy and the U.S. Environmental Protection Agency. HOT 23040248 JUNE 2023



Boise Cascade® **MILLWORK**

Boise Cascade 1020 West 3265 South Salt Lake City, UT 84119 801-973-3943 millwork.bc.com